

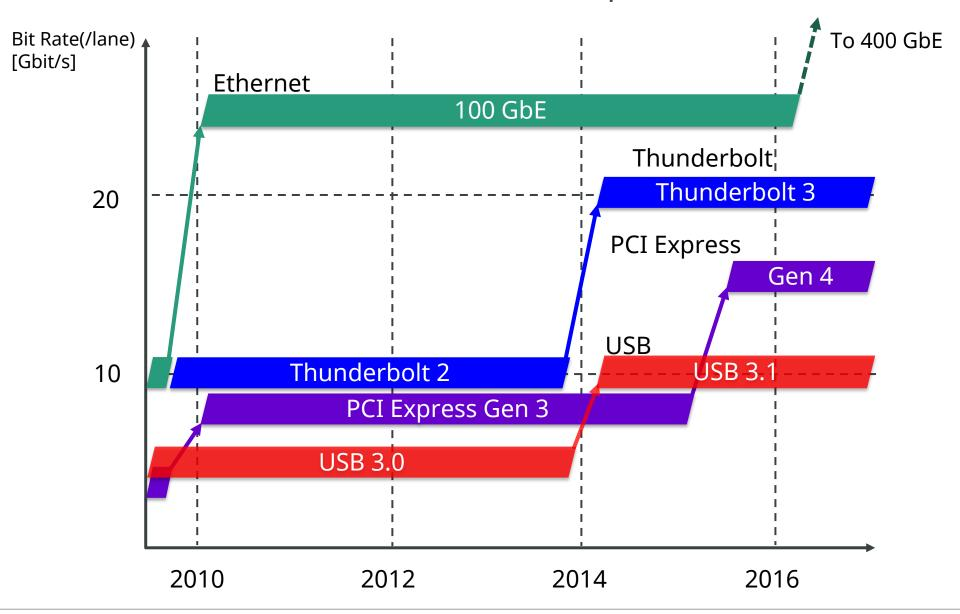
# High-Speed Serial Bus Interface Solution for PCI Express, Thunderbolt, USB

Signal Quality Analyzer MP1800A Series

#### Outline

- Traffic volumes at data centers are exploding due to the spread of cloud computing services. Consequently, faster interfaces such as 100 GbE, 400 GbE, InfiniBand EDR, etc., are being deployed for communications between the servers and network equipment, while on the other hand, speeding-up of equipment internal serial bus interfaces, such as PCI Express, is also being investigated.
- Moreover, USB Type-C connectors and cables are being deployed as high-end computing interfaces supporting faster Thunderbolt 3 and USB 3.1 speeds.
- This product introduction explains MP1800A measurement solutions for high-speed serial interfaces such as PCI Express, Thunderbolt, and USB.

#### Trends in Ethernet, Thunderbolt, PCI Express, USB Standards



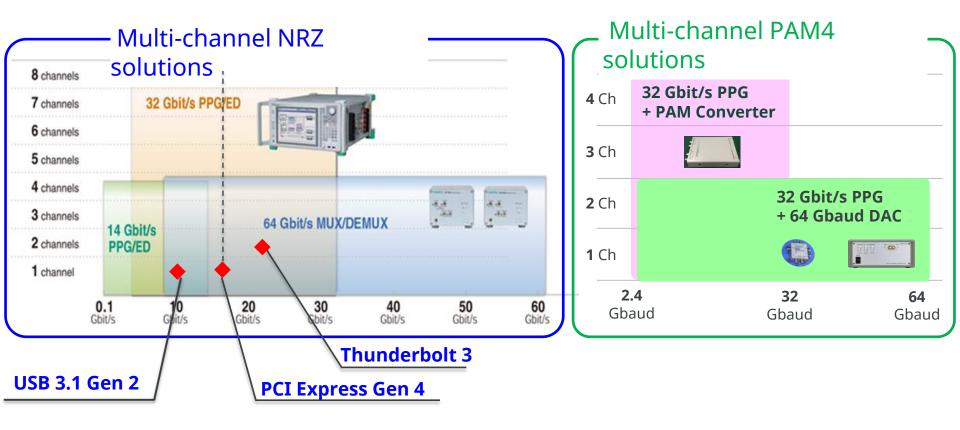


#### 32 Gbit/s Wideband Multi-interface Test

All-in-one MP1800A SQA expandability to 32 Gbit/s and 8CH max. for multi-interface evaluations

(PCI Express Gen 4 (16 G), USB 3.1 Gen 2 (10 G), Thunderbolt 3 (20 G),

100 GbE (25.78 G), 400 GbE (26.6 G/53.1 G), InfiniBand (25.78 G), CEI (28 G))



### MP1800A High-Speed Serial Bus Test Solution Features

#### Supports multi-interface PHY layer tests using 32 Gbit/s MP1800A

- Applications: PCI Express Gen 4 (16 G), USB 3.1 Gen 2 (10 G), Thunderbolt 3 (20 G), 100 GbE (25.28 G), 400 GbE (26.6 G/53.1 G), InfiniBand (25.28 G), CEI (28 G)
- Multiple channels and high expandability
- Supports both 100 GbE equipment interconnects and equipment internal interfaces (PCI Express)
- > Supports both USB 3.1 Gen 2 and Thunderbolt 3 via USB 3.1 Type-C connectors and cables
- Useful Jitter Tolerance measurement software supporting each standard (MX183000A-PL001)

#### Link Sequence generation for device RX tests

- PCI Express Gen 1, 2, 3, 4 (MX183000A-PL011)
- USB 3.0/3.1 Link Sequence Generation (MX183000A-PL012)

# Reduces engineering test workload with high-reproducibility calibration and Jitter measurement functions

- Automatic calibration and Jitter tests
  - Supports PCI Express Gen 4 base spec, Thunderbolt 3/2, USB 3.1 Gen 2

\*Automation software sold by Granite River Labs (<a href="http://graniteriverlabs.com/">http://graniteriverlabs.com/</a>)

# Supports efficient device design tests with high-quality waveforms and high input sensitivity

High-accuracy testing due to PPG outputting waveform with low Residual Jitter (RJ) of 200 fs (rms) and ED with high input sensitivity of 10 mV



#### MP1800A Series Software Products

- High-expandability software solutions supporting multi-interface tests
- Calibration and test automation for device receiver tests


Model	Name
MV102000A	High-Speed Serial Data Test Software
MX183000A	(standard accessory)
MX183000A-PL001	Jitter Tolerance Test
MX183000A-PL011	PCIe Link Sequence
MX183000A-PL012	USB Link Sequence
GRL-PCIE4-BASE-RXA*	PCIE Gen 4 Automation Software
GRL-TBT3-RXA*	Thunderbolt 3 Automation Software

<sup>\*</sup>Automation software sold by Granite River Labs (<a href="http://graniteriverlabs.com/">http://graniteriverlabs.com/</a>)



#### Generating Stressed Signal for Rx Tests and Measuring BER using MP1800A

- Generating Stressed Signal
- Jitter Addition function: SJ/RJ/BUJ/SSC
- Noise Addition function: Common Mode/Differential Mode (using MG3710A SG)
- ISI Control (using Artek Variable ISI)
- Emphasis Control
- Crosstalk Signal Generation: 8CH max. with all-in-one MP1800A multichannel
- Link sequence pattern generation for transitioning DUT state to Loopback
- BER Measurement
- Jitter Tolerance measurement
- High-sensitivity Input function: 10 mV (typ.) Eye Height input
- CDR Function: 2.4 to 32.1 Gbit/s wideband
- Auto-measurement function: Bathtub/Eye Diagram/Eye Contour/ Eye Margin





PCI Express Gen 4 Base Specification Test Solution

### Outline of PCI Express Gen 4 Base Spec. Rx Test

Flow of PCI Express PHY IP Device Rx Test

# Stressed Signal Calibration

Transition to Loopback State

Stressed Signal Input Test

Automation Software: GRL-PCIE4-BASE-RXA

Software

Link Sequence Pattern Generation Software:

MX183000A-PL011

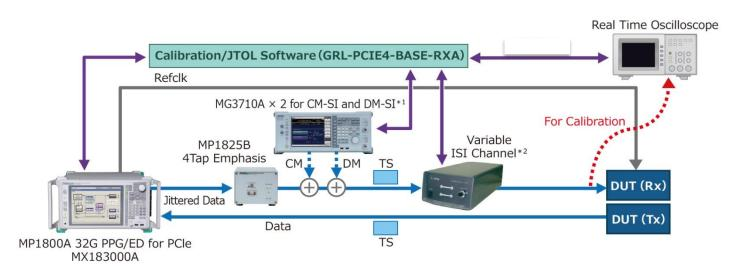
• Jitter Tolerance Margin Inspection:

MX183000A-PL001

or

 Jitter Sweep Test (Pass/Fail Evaluation): GRL-PCIE4-BASE-RXA

**PCI Express Measurement Set-up** 





a

#### PCI Express Gen 4 Base Spec. Rx Test Features

#### ✓ Key Features

- Automatic measurement and automatic calibration using GRL-PCIE4-BASE-RX Automation Software
- Logical Sub-Block evaluation using MX183000A
- Jitter Tolerance testing by transitioning to device status by generating Link Sequence

#### **Supported Standards**

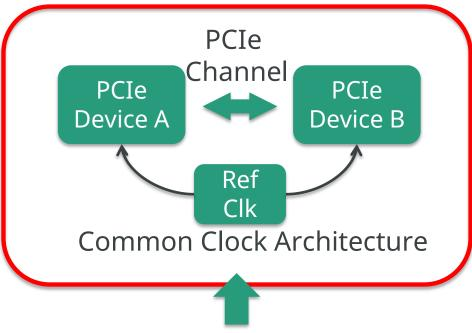
Support	ed Standar	·d l	DUT	Cali	bration	Link Sequence Generation	Jitter   Tolerar	nce Test
PCI	1.x/2.0		Host SERDES End Point SERDES		port v4.0 supported	Supported Not supported	Suppor	ted oported
LXPIESS	Express 0 End Point SERDES Not  Jitter Tolerance Test Function (Option PL001)				nk Sequence Generatio		pported	
	<ul> <li>✓ Impress SJ/RJ to test PHY device Jitter         Tolerance</li> <li>✓ Test device margin using low-rate estimate         BER measurement</li> <li>✓ Output measurement results report in HTML         and CSV format</li> </ul>			devices to s evaluation	tus of PCIe Base Spec. R upport Logical Sub-Blo /10B, 128B/130B, Scram on	ck		

\*Control items: Only at following measurements

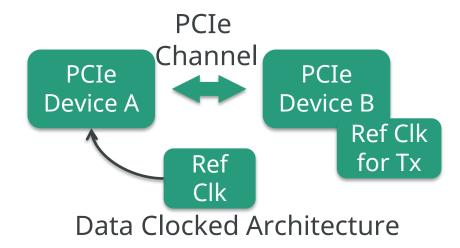
- Common Clock Architecture
- Loopback data from DUT only at SSC Off

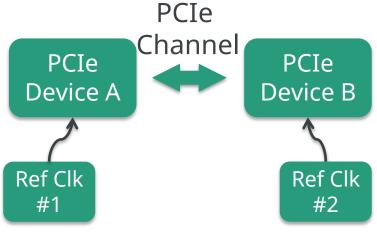


### Supported PCI Express Clock Architecture



Only Supports Common Clock Architecture





Separate Ref Clk Architecture

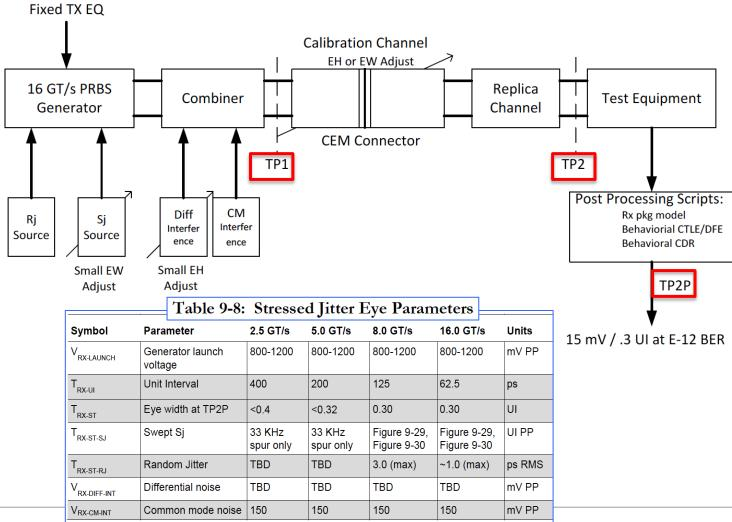


### PCI Express Gen 4 Base Spec. Calibration Points (1/2)

# Stressed Signal Calibration

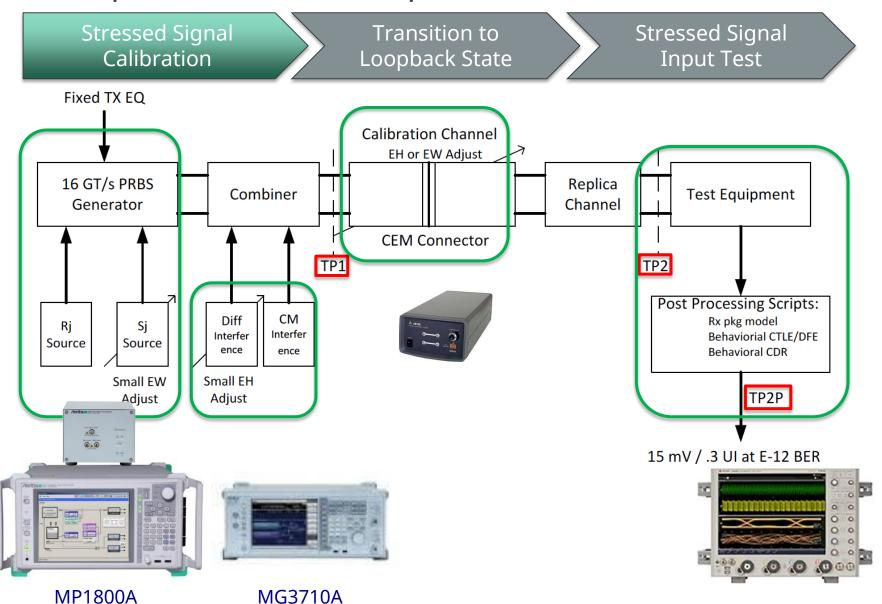
Transition to Loopback State

Stressed Signal Input Test





### PCI Express Gen 4 Base Spec. Calibration Points (2/2)



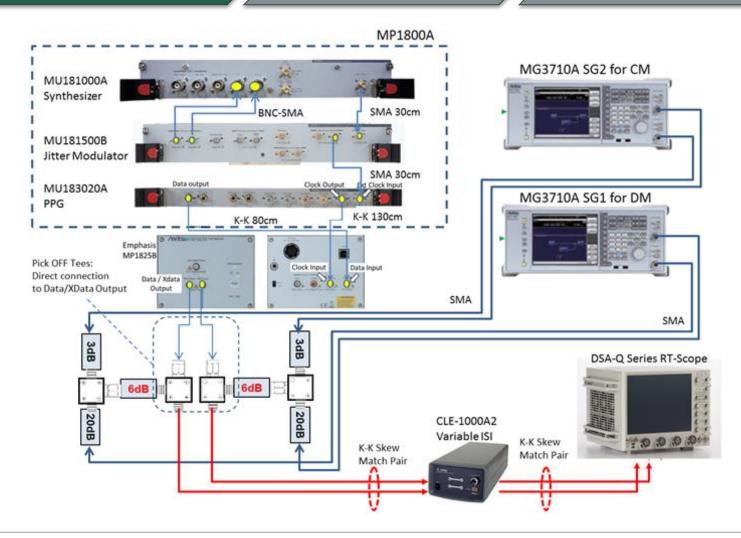


### PCI Express Gen 4 Base Spec. Calibration Test Setup for TP2

Stressed Signal Calibration

Transition to Loopback State

Stressed Signal Input Test



\*Variable ISI filtered at TP1



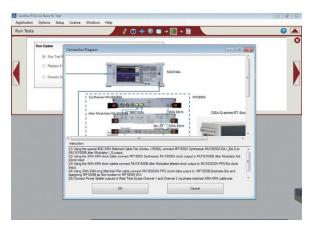
### PCI Express Gen 4 Base Spec. Calibration

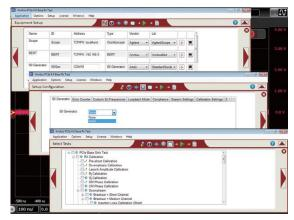
# Stressed Signal Calibration

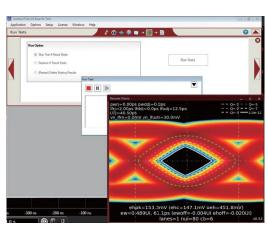
Transition to Loopback State

Stressed Signal Input Test

Stressed Signal Calibration
Features of GRL-PCIE4-BASE-RXA Automation Software







Calibration Setting and Measurement Screens

One-button calibration and testing of stress input signals using GRL-PCIE4-BASE-RXA

- ✓ Supports PCIe Gen 4 Rev. 0.5 devices
- ✓ Calibration of high-reproducibility test signal and Rx tests
- ✓ Auto-control of variable ISI channel and Eye opening calibration

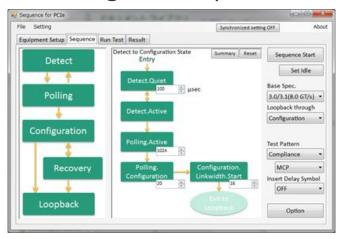
### PCI Express Gen 4 Base Spec. Rx Test (1/3)

# Stressed Signal Calibration

# Transition to Loopback State

Stressed Signal Input Test

Generating Link Sequence using MX183000A-PL011



PCI Express Link Sequence Setting Screen

PPG Pattern control using MX183000A

- ✓ GUI for easy setting of measurement conditions and simple test execution
- ✓ Built-in PDF format reporting function
- ✓ Control of PCIe device status using sequence generation and evaluation of Logical Sub-Block
- ✓ 8B/10B, 128B/130B, Scramble SKIP Insertion

Item	MX183000A-PL011 Specification
Supported Standards	PCIe Rev 1.x (2.5 GT/s), 2.0 (5 GT/s), 3.x (8 GT/s), 4.0 (16 GT/s)
Test Pattern	Compliance (MCP, CP), PRBS (7, 9, 10, 11, 15, 20, 23, 31)
LTSSM State	Transition to Detect, Polling, Configuration, Recovery, Loopback
Loopback Through	Configuration, Recovery
TS Setting Parameters	SKIP Insertion, 8B/10B,128B/130B, FTS, Link Number, Lane Number, Scrambling



### PCI Express Gen 4 Base Spec. Rx Test (2/3)

Stressed Signal Calibration

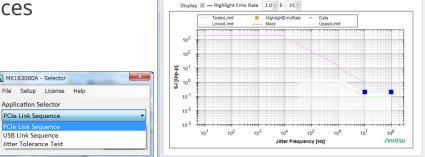
Transition to Loopback State

Stressed Signal Input Test

Stressed Signal Input Test (Jitter Tolerance Margin test using MX183000A-PL001)

Control Jitter and measure Jitter Tolerance using MX183000A

- ✓ Impress SJ/RJ to test Jitter Tolerance of PHY devices
- ✓ Test device margin using low-rate estimate BER measurement
- ✓ Create measurement results reports in HTML and CSV format



Equipment Setup Run Test Graph Report

Item Jitter Setting Range		MX183000A-PL001 Specifications
		Based on MU181500B Jitter Modulation Source spec.
	Direction Search	Binary, Downward Linear, Downward Log, Upward Linear,
Direction Search		Upward Log, Binary + Linear
Detection En		Error Rate, Error Count, Estimate
	Error Threshold	1.0E-3 to 1.0E-14
	Highlight Error Rate	9.9E-9 to 1.0E-20 (at estimate)
	Report Function	Reports results in HTML and CSV formats



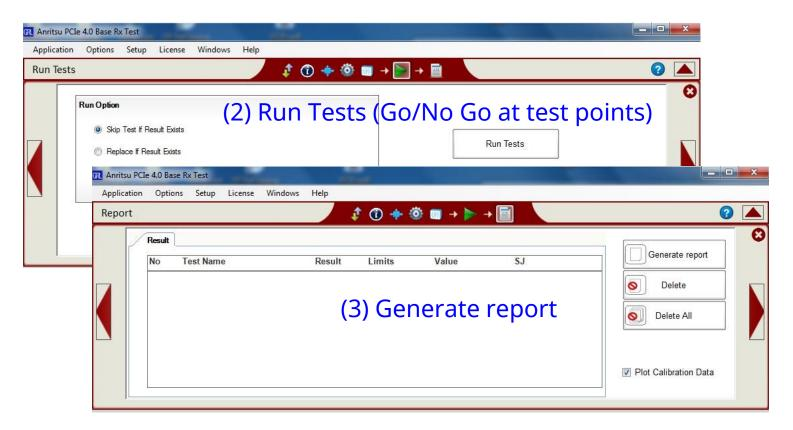
### PCI Express Gen 4 Base Spec. Rx Test (3/3)

Stressed Signal Calibration

Transition to Loopback State

Stressed Signal Input Test

Stressed Signal Input Test (GRL-PCIE4-BASE-RXA Pass/Fail Test)



Thunderbolt 3 Test Solution

#### Thunderbolt 3 Rx Test Outline



> Flow of Thunderbolt 3 Rx Test

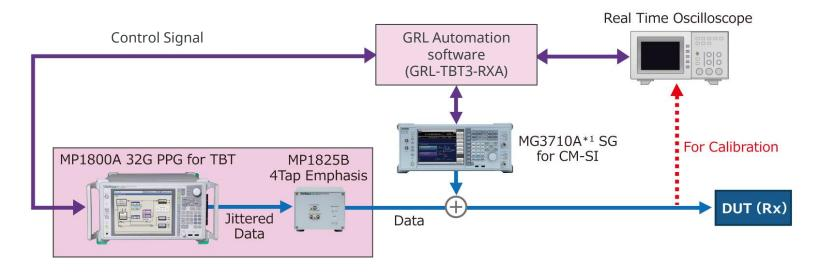
# Stressed Signal Calibration

Stressed Signal Input Test

Used Software

**Automation Software:** 

**GRL-TBT3-RXA** 



Thunderbolt Measurement Set-up



#### Thunderbolt 3 Rx Test Features



#### ✓ Key Features

- Supported Standard: Thunderbolt 2/3
- As in Recommended Equipment for Thunderbolt Compliance Test Standard
- As in Thunderbolt 3 (including USB Type-C Thunderbolt Alternate Mode Electrical Host/Device Compliance Test Specification) Standard, automatic calibration of signal loss due to Stressed Rx Jitter parameter configuration
- Rx BER measurement as required by Host/Device compliance test
- Automatic Rx test using Tenlira scripts

Supported Standard

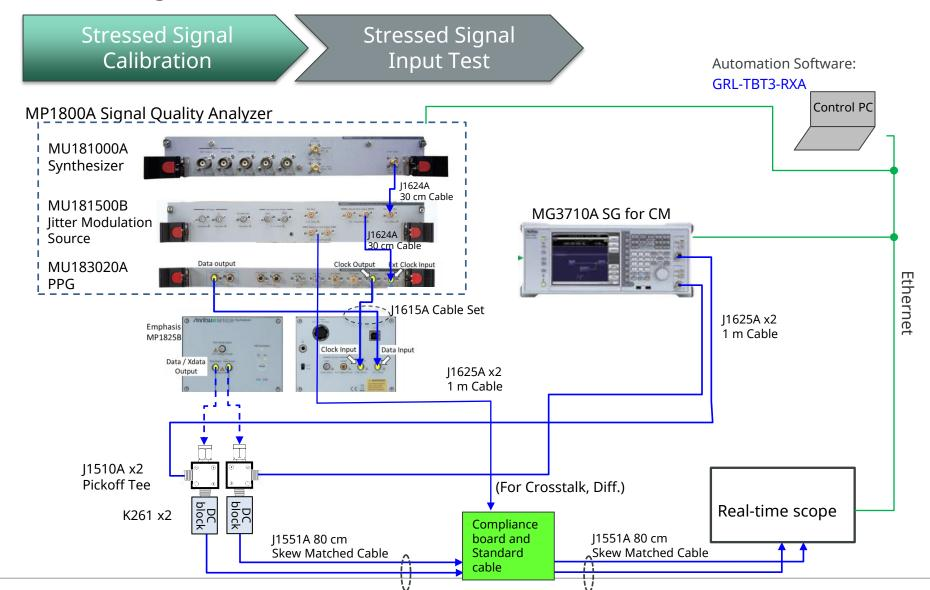
Supported Standard	DUT
Thunderbolt 2 (10 G) Thunderbolt 3 (20 G)	Device



### Thunderbolt 3 Rx Test (1/4)

THUNDERBOLT.

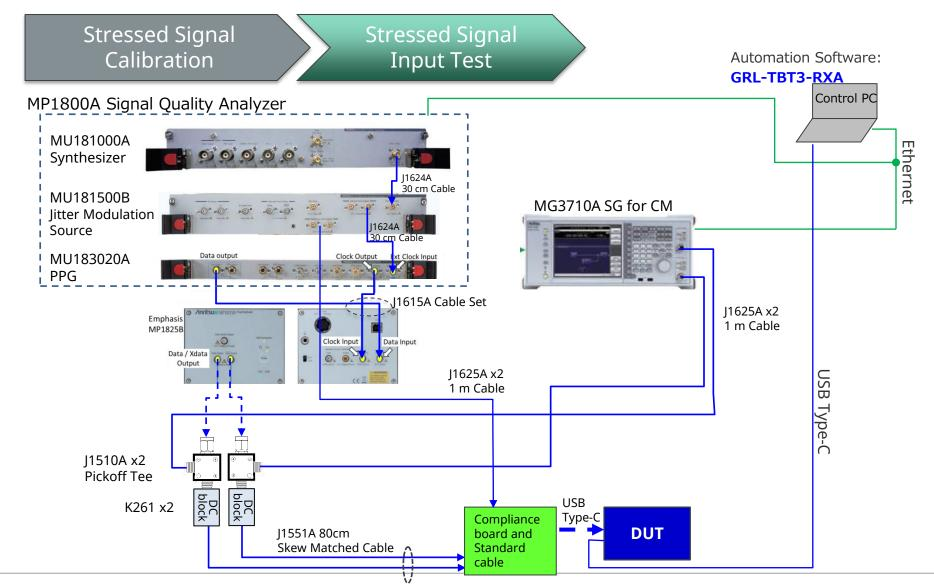
Stressed Signal Calibration



### Thunderbolt 3 Rx Test (2/4)



Stressed Signal Input Test (<u>Jitter Sweep Test (Pass/Fail Evaluation</u>))



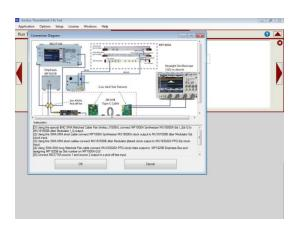
### Thunderbolt 3 Rx Test (3/4)

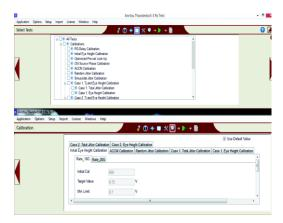


# Stressed Signal Calibration

Stressed Signal Input Test

Stressed Signal Calibration
Features of Automation Software GRL-TBT3-RXA





Calibration Setting Screen

Performs one-button calibration of stressed input signal using GRL-TBT3-RXA

- ✓ Supports Thunderbolt 3 (USB Type-C Thunderbolt Alternate Mode Electrical Host/Device Compliance Test Specification)
- ✓ Performs calibration of high-reproducibility test signal and executes receiver test



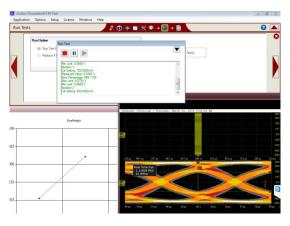
### Thunderbolt 3 Rx Test (4/4)



# Stressed Signal Calibration

Stressed Signal Input Test

Stressed Signal Input Test
Features of automation software GRL-TBT3-RXA



Measurement Screen

Performs one-button stressed input signal test using GRL-TBT3-RXA

- ✓ Performs calibration of high-reproducibility test signal and executes Rx test
- ✓ GUI screen for easy setting of test conditions and test execution
- ✓ Built-in PDF format reporting function



#### **USB 3.1 Test Solution**

#### USB 3.1 Rx Test Outline

Flow of USB 3.1 Rx Test

# Stressed Signal Calibration

Transition to Loopback State

Stressed Signal Input Test

Automation Software:

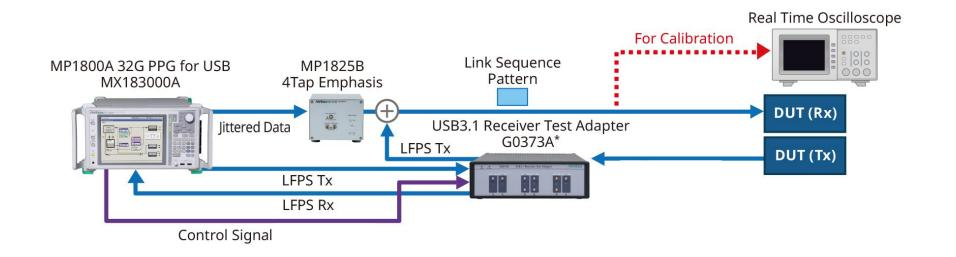
**GRL-USB31-RXA** 

Software

Link Sequence Pattern Generation Software:

MX183000A-PL012

Jitter Sweep Test (Pass/Fail Evaluation)
 GRL-USB31-RXA



USB 3.1 Measurement Set-up



#### USB 3.1 Rx Test Features

#### ✓ Key Features

- Automatic measurement and automatic calibration using automation software GRL-USB31-RXA
- Transition to Loopback mode for evaluating USB 3.1 Gen 1–2 devices
- BER Measurement

#### Supported Standard

Supported Standard		DUT	Link Sequence Generation	Jitter Tolerance Test
USB	3.0/3.1	Device	Supported	*
		Host	Supported	*

#### **USB Link Sequence Generation Function (MX183000A-PL012)**

- ✓ Supports transition to Loopback Mode for evaluation of USB 3.1 Gen 1–2 devices
- ✓ 8B/10B, 128B/132B, Scramble, SKIP Insertion, LFPS generation

\*Enquire about BER-related and Jitter power measurements



#### USB 3.1 Rx Test (1/4)

# Stressed Signal Calibration

Transition to Loopback State

Stressed Signal Input Test

Stressed Signal Calibration
Features of automation software GRL-USB31-RXA

One-button calibration and testing of stressed input signal using GRL-USB31-RXA

- ✓ Supports USB 3.1 Gen 1–2 devices
- ✓ Performs calibration and Rx test of high-reproducibility test signal
- ✓ Supports automatic control of variable ISI and calibration of EYE opening

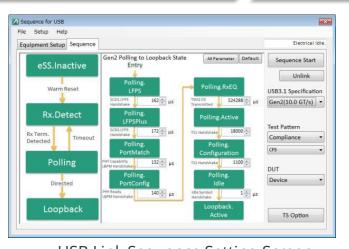
#### USB 3.1 Rx Test (2/4)

Generating Link Sequence using MX183000A-PL012

# Stressed Signal Calibration

Transition to Loopback State

Stressed Signal Input Test



#### Control PPG pattern using MX183000A

- ✓ Transition to Loopback Mode for evaluation of USB 3.1 Gen 1–2 devices
- 8B/10B, 128B/132B, Scramble, SKIP Insertion, LFPS generation function

Item MX183000A-PL012 Specifications

Support Standards USB 3.0, 3.1 Gen 1 (5 Gbit/s), 3.1 Gen 2 (10 Gbit/s)

Test Pattern Compliance (Gen 1: CP0, CP1, CP2, CP4, CP5, CP6, Gen 2: CP9), User

LTSSM State Transition to eSS.Inactive, Rx.Detect, Polling, Loopback

Loopback Through Configuration

TS Setting Parameters SKIP Insertion, 8B/10B,128B/132B, Scrambling

#### USB 3.1 Rx Test (3/4)

Stressed Signal Calibration

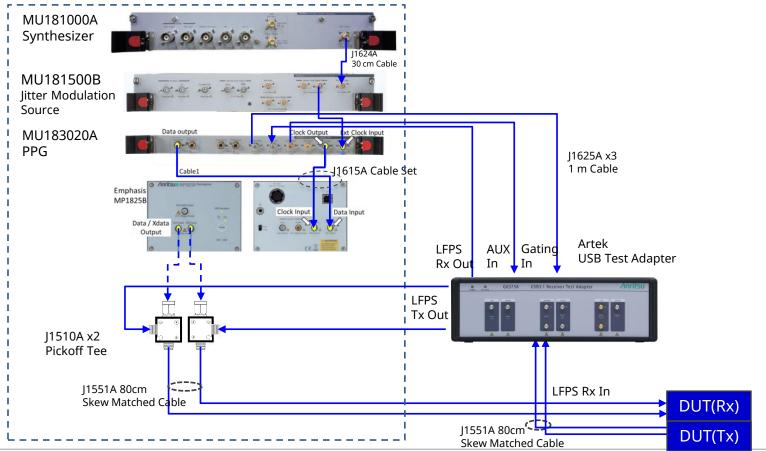
Transition to Loopback State

Stressed Signal Input Test

Transition to Loopback State and Stressed Signal Input Test ①

MP1800A Signal Quality Analyzer (Configuration using Artek USB Test Adapter)

MX183000A-PL012 USB Link Sequence (Installed in MP1800A or external PC)





### USB 3.1 Rx Test (4/4)

# Stressed Signal Calibration

Transition to Loopback State

Stress Signal Input Test

Stressed Signal Input Test (GRL-USB31-RXA Pass/Fail Test)

# Appendix



### Ordering Information (1/2)

Model	Name	Ontion	Qty.			
		Option	PCIe	TBT	USB	
MP1800A	Signal Quality Analyzer	X02, x07, x32	1	1	1	
MU181000A/B	Synthesizer	-	-	-	1	
MOTOTOUCAJD		x01	1	-	-	
MU181500B	Jitter Source	-	1	1	1	
MU183020A	32G PPG	X12/x30	1	1	1	
MU183040B	32G ED	X10/X22	1	-	-	
MP1825B	Emphasis	x02	1	1	1	
MG3710A	Vector signal generator	x02, x29, x36, x41, x42, x66, x71, x72	2	1	-	
MX183000A	High-Speed Serial Data Test Software	-	1	-	1	
GRL-PCIE4 – BASE-RXA		-	1	-	-	
GRL-TBT3-RXA		-	-	1	-	
GRL-USB31-RXA		-	-	-	1	
G0373A	USB3.1 Receiver Test Adaptor	-	-	-	1	

\*Automation software sold by Granite River Labs (<a href="http://graniteriverlabs.com/">http://graniteriverlabs.com/</a>)



Ordering Information (2/2)

		,		Qty.		
	Model	Name F		TBT	USB	
	J1398A	N-SMA ADAPTER	4	2	-	
	41KC-3	3 dB ATT		-	-	
	41KC-6	6 dB ATT	2	-	-	
	41KC-20	20 dB ATT	2	2	-	
	K241C	Splitter		-	-	
	J1510A	Pickoff Tee		2	2	
Components	Z1927A	USB Measurement Kit	ı	-	1	
Components	J1508A	BNC-SMA Connector Cable	2*	-	-	
	J1615A	Cable Set	1*	1*	1*	
	J1551A	Coaxial Skew Matched Cable (0.8 m, K-connector)	2	2	-	
	J1624A	Coaxial Cable 0.3 m	2*	2*	2*	
	J1625A	Coaxial Cable 1 m	6	3	-	
	J1715A	Coaxial Cable 0.1 m (SMP-J, SMA-J)	4	-	_	

<sup>\*</sup>Standard accessory for MP1800A series

